

ETA-Danmark A/S Göteborg Plads 1 DK-2150 Nordhavn Tel. +45 72 24 59 00 Internet <u>www.etadanmark.dk</u> Authorised and notified according to Article 29 of the Regulation (EU) No 305/2011 of the European Parliament and of the Council of 9 March 2011



### European Technical Assessment ETA-21/0775 of 2021/08/18

I General Part

## Technical Assessment Body issuing the ETA and designated according to Article 29 of the Regulation (EU) No 305/2011: ETA-Danmark A/S

Trade name of the construction product:	Pyroplex CE Intumescent Acrylic Sealant
Product family to which the above construction product belongs:	<ul><li>Fire Stopping and Sealing Product:</li><li>Linear Joint and Gap Seals</li></ul>
Manufacturer:	Pyroplex Ltd. The Furlong, Droitwich, Worcestershire WR9 9BG United Kingdom Internet www.pyroplex.com
Manufacturing plant:	A/001
This European Technical Assessment contains:	19 pages including 1 annex which form an integral part of the document
This European Technical Assessment is issued in accordance with Regulation (EU) No 305/2011, on the basis of: This version replaces:	EAD 350141-00-1106. -

Translations of this European Technical Assessment in other languages shall fully correspond to the original issued document and should be identified as such.

Communication of this European Technical Assessment, including transmission by electronic means, shall be in full. However, partial reproduction may be made, with the written consent of the issuing Technical Assessment Body. Any partial reproduction has to be identified as such.

#### Table of Contents

١.	SPE	CIFIC PARTS OF THE EUROPEAN TECHNICAL ASSESSMENT	. 4
	1	Technical description of the product	. 4
	2	Specification of the intended uses of the product in accordance with the applicable European Assessment Document (Hereinafter EAD): EAD 350141-00-1106	. 5
	3	Performance of the product and references to the methods used for its assessment	. 6
	4 ITS LEC	ASSESSMENT AND VERIFICATION OF CONSTANCY OF PERFORMANCE (HEREINAFTER AVCP) SYSTEM APPLIED, WITH REFERENCE TO GAL BASE	. 7
	5	Technical details necessary for the implementation of the AVCP system, as provided for in the applicable EAD	. 7
AN	INEX A	- Resistance to Fire Classification - Pyroplex CE Intumescent Acrylic Sealant	. 8
	A.1	Rigid wall constructions with wall thickness of minimum 200 mm	. 8
	A.1	.1 Linear joint or gap seal, vertically oriented with sealant to the exposed face	. 8
	A.1	.2 Linear joint or gap seal, vertically oriented with sealant to both faces	. 9
	A.2	Rigid wall constructions with wall thickness of minimum 150 mm	10
	A.2	.1 Linear joint or gap seal, vertically oriented with sealant to both faces	10
	A.2	.2 Linear joint or gap seal, vertically oriented with sealant to both faces	12
	A.2	.3 Linear joint or gap seal, horizontally oriented at the head of walls, with sealant to both faces	12
	A.3	Flexible wall constructions with wall thickness of minimum 100 mm	13
	A.3	.1 Linear joint or gap seal, vertically oriented with sealant to both faces	13
	A.3	.2 Linear joint or gap seal, horizontal linear joint seals, between the head of flexible walls minimum 100 mm thick and rigid floors	14
	Rigid v	vall constructions according to 1.2.1 with wall thickness of minimum 100 mm	15
	A.3	.3 Linear joint or gap seal, vertically oriented with sealant to the exposed face	15
	A.4	Rigid floor constructions according to 1.2.1 with wall thickness of minimum 150 mm	16
	A.4	.1 Linear joint or gap seal, between floor slabs or between floor slab and wall with sealant to the top face of the floor only.	16
	A.4	.2 Linear joint or gap seal, between floor slabs or between floor slab and wall with sealant to the top face of the floor only.	17
	A.5	Flexible wall constructions according to 1.2.1 with wall thickness of minimum 110 mm	19
	A.5	.1 Linear joint seal, between the top of the wall boards and the floor soffit, seal to both faces	19

#### I. SPECIFIC PARTS OF THE EUROPEAN TECHNICAL ASSESSMENT

#### 1 <u>Technical description of the product</u>

- 1) Pyroplex CE Intumescent Acrylic Sealant (2 references for the same product) is a sealant used to form linear gap seals where gaps are present in wall and floor constructions and linear joint seals where wall and floor constructions abut.
- 2) The Pyroplex CE Intumescent Acrylic Sealant is supplied in liquid form contained within 310 ml cartridges, 600ml foils or in 5, 10, 15 or 19 litre tubs. The sealant is gunned or trowelled into the aperture in or between the separating element/elements and where appropriate around the service or services, to a specified depth utilising various backing materials.
- 3) The applicant has presented a declaration that the product and/or constituents of the product contains no substances which have been classified as dangerous according to Directive 67/548/EEC and Regulation (EC) No. 1272/2008 and listed in the 'indicative list on dangerous substances' of the EGDS taking into account the installation conditions of the construction product and the release scenarios resulting from there.

In addition to the specific clauses relating to dangerous substances contained in this European Technical Assessment, there may be other requirements applicable to the products falling within its scope (e.g. transposed European legislation and national laws, regulations and administrative provisions). In order to meet the provisions of the Construction Products Regulation, these requirements need also to be complied with, when and where they apply.

4) The use catagory of Pyroplex CE Intumescent Acrylic Sealant in relation to BWR 3 (Health, hygeine and environment) is IA1, S/W3.

#### 2 Specification of the intended uses of the product in accordance with the applicable European Assessment Document (Hereinafter EAD): EAD 350141-00-1106

Detailed information and data is given in Annex A.

The intended use of system Pyroplex CE Intumescent Acrylic Sealant is to reinstate the fire resistance performance of gaps in and joints in and between flexible wall and rigid wall constructions, gaps in and joints between rigid floor constructions.

1) The specific elements of construction that the system Pyroplex CE Intumescent Acrylic Sealant may be used to provide a gap or joint seal in, are as follows:

Flexible walls:	The wall must have a minimum thickness of 100 mm and comprise steel studs
	lined on both faces with minimum 2 layers of 12.5 mm thick boards.
Rigid walls:	The wall must have a minimum thickness of 100 mm and comprise concrete,
	aerated concrete or masonry, with a minimum density of 650 kg/m <sup>3</sup> .
Rigid floors:	The floor must have a minimum thickness of 150 mm and comprise aerated
	concrete or concrete with a minimum density of 650 kg/m <sup>3</sup> .

The supporting construction must be classified in accordance with EN 13501-2 for the required fire resistance period.

- 2) The system Pyroplex CE Intumescent Acrylic Sealant may be used to provide a linear joint or gap seal with specific supporting constructions and substrates (for details see Annex A).
- 3) The maximum permitted joint/gap width for system Pyroplex CE Intumescent Acrylic Sealant is 100 mm.
- 4) The maximum movement capability of system Pyroplex CE Intumescent Acrylic Sealant is  $\leq$  7.5%
- 5) The provisions made in this European Technical Assessment are based on an assumed working life of the Pyroplex CE Intumescent Acrylic Sealant of 10 years, provided that the conditions laid down in the manufacturer's instructions and datasheet for the packaging/transport/ storage/installation/ use/repair are met. The indications given on the working life cannot be interpreted as a guarantee given by the producer or the Technical Assessment Body but are to be regarded only as a means for choosing the right products in relation to the expected economically reasonable working life of the works.
- 6) Type Z<sub>1</sub>: Intended for use at internal conditions with high or other humidity classes, excluding temperatures below 0°C.

#### 3 <u>Performance of the product and references to the methods used for its assessment</u>

Product-type: Sealant Intended use: Linear Joint & Gap Seal				
Basic Requirement	Performance			
BWR 1 Mechanical r	esistance and stability			
None	Not relevant			
BWR 2 Safet	y in case of fire			
Reaction to fire	No performance assessed			
Resistance to fire	Annex A			
BWR 3 Hygiene, he	alth and environment			
Air permeability (material property)	No performance assessed			
Water permeability (material property)	No performance assessed			
Release of dangerous substances	Declaration of manufacturer			
BWR 4 Safety in use				
Mechanical resistance and stability	No performance assessed			
Resistance to impact/movement	No performance assessed			
Adhesion	No performance assessed			
BWR 5 Protect	ion against noise			
Airborne sound insulation	No performance assessed			
Impact sound insulation	No performance assessed			
BWR 6 Energy econo	my and heat retention			
Thermal properties	No performance assessed			
Water vapour permeability	No performance assessed			
General aspects rela	ating to fitness for use			
Durability and serviceability	Z1			

#### 4 ASSESSMENT AND VERIFICATION OF CONSTANCY OF PERFORMANCE (HEREINAFTER AVCP) SYSTEM APPLIED, WITH REFERENCE TO ITS LEGAL BASE

According to the decision 1999/454/EC – Commission Decision of date 22nd June 1999 on on the procedure for attesting the conformity of construction products pursuant to Article 20(2) of Council Directive 89/106/EEC as regards fire stopping, fire sealing and fire protective products, published in the Official Journal of the European Union (OJEU) L178/52 of 14/07/1999, see http://eur-lex.europa.eu/JOIndex.do) of the European Commission<sup>1</sup>, as amended, the system(s) of assessment and verification of constancy of performance (see Annex V to Regulation (EU) No 305/2011) given in the following table(s) applies (apply).

Product(s)	Intended use(s)	Level(s) or class(es)	System(s)
Fire stopping and Fire Sealing Products	For fire compartmentation and/or fire protection or fire performance	Any	1

#### 5 <u>Technical details necessary for the implementation of the AVCP system, as provided for in the applicable</u> <u>EAD</u>

Technical details necessary for the implementation of the AVCP system are laid down in the control plan deposited at ETA-Danmark A/S prior to CE marking

Issued in Copenhagen on 2021-08-18 by

Thomas Bruun

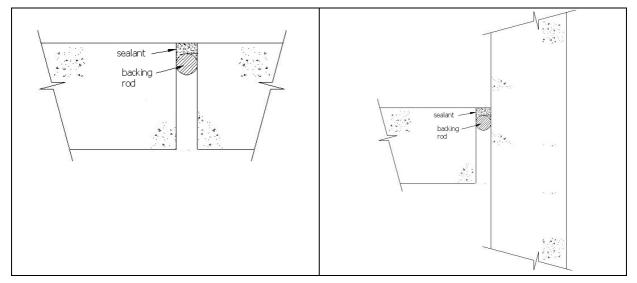
Managing Director, ETA-Danmark

<sup>&</sup>lt;sup>1</sup> Official Journal of the European Communities L178/52 of 14/7/1999

# **ANNEX A** – Resistance to Fire Classification – Pyroplex CE Intumescent Acrylic Sealant

#### A.1 Rigid wall constructions with wall thickness of minimum 200 mm

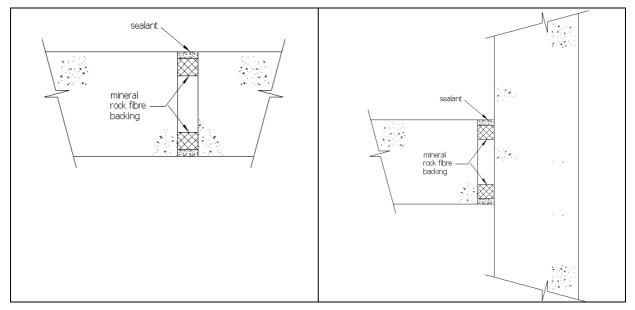
A.1.1 Linear joint or gap seal, vertically oriented with sealant to the exposed face



A.1.1.1

Pyroplex CE	Pyroplex CE Intumescent Acrylic Sealant Linear Joint Seals in Rigid Walls 200 mm thick (min.) – Sealant on the Exposed/Fire Side of the Seal Only			
Substrate	Depth (mm)	Backing	Classification	
	25 min.	Polyethylene rod	E 240 – V – X – F – W 30 El 60 – V – X – F – W 30	
Masonry/ concrete	20 min.		E 240 – V – X – F – W 20 El 90 – V – X – F – W 20	
	10 min.		E 240 – V – X – F – W 10 El 180 – V – X – F – W 10	

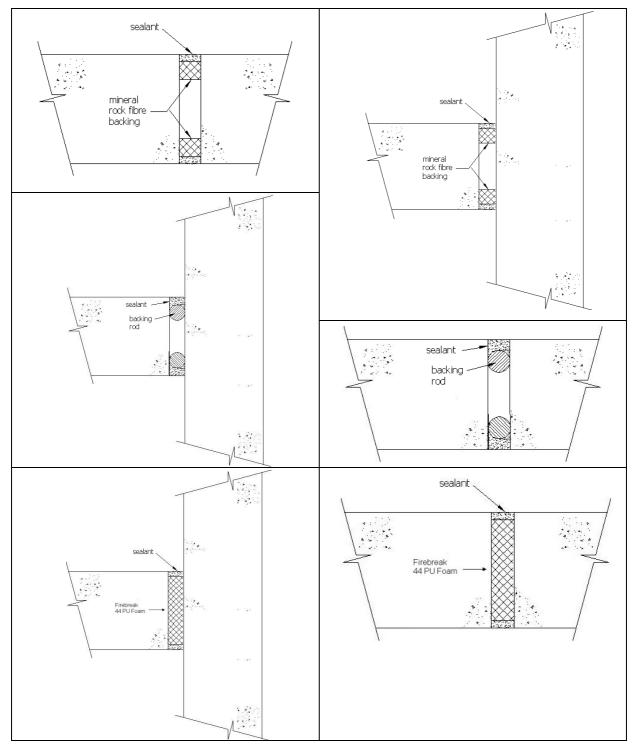
#### A.1.2 Linear joint or gap seal, vertically oriented with sealant to both faces



#### A.1.2.1

Pyroplex C	Pyroplex CE Intumescent Acrylic Sealant Linear Joint Seals in Rigid Walls 200 mm thick (min.) – Sealant flush to both faces of the wall			
Substrate	Depth (mm)	Backing	Classification	
Masonry/	20 min.	Stone wool 20 deep / 90 kg/m³	EI 240 – V – X – F – W 30	
concrete	10 min.	Stone wool 10 deep / 90 kg/m³	EI 240 – V – X – F – W 10	

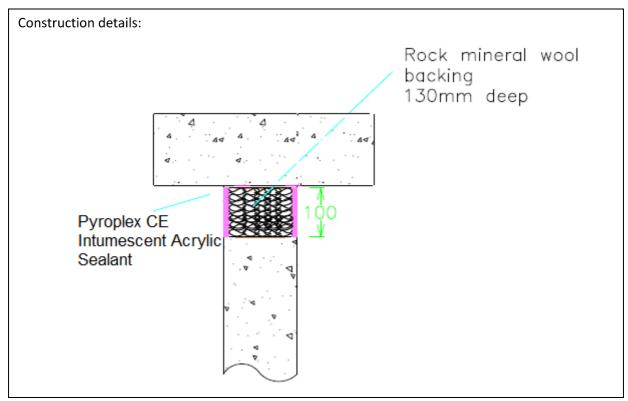
#### A.2 Rigid wall constructions with wall thickness of minimum 150 mm



#### A.2.1 Linear joint or gap seal, vertically oriented with sealant to both faces

#### A.2.1.1

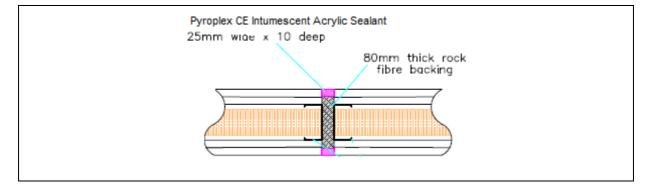
Pyroplex C	Pyroplex CE Intumescent Acrylic Sealant Linear Joint Seals in Rigid Walls 150 mm thick (min.) – Sealant flush to both faces of the wall				
Substrate	Depth (mm)	Backing	Classification		
Masonry/	15 min.	Polyethylene rod	E 240 – V – X – F – W 30 El 180 – V – X – F – W 30		
concrete	10 min.	Polyethylene rod	E 240 – V – X – F – W 20 El 180 – V – X – F – W 20		
Masonry/ concrete to	10 min.	Polyethylene rod	E 240 – V – X – F – W 30 El 90 – V – X – F – W 30		
steel	25 min.	50 mm Rockwool RW4 Stone wool	EI 240 – V – X – F – W 50		
Masonry/	20 min.	Polyethylene rod	EI 120 – V – X – F – W 30		
concrete to timber	15 min.	Rockwool RW4 Stone wool, 120 mm deep min.	EI 180 – V – X – F – W 30		
Timber/ Concrete	25 min.	50 mm Rockwool RW4 Stone wool	EI 120 – V – X – F – W 50		



#### A.2.2 Linear joint or gap seal, horizontally oriented at the head of walls, with sealant to both faces

Substrate	Depth (mm)	Backing	Classification
Masonry/	10 min.	130 mm Rockwool	
Concrete	10 11111	RW4 Stone wool	El 240 – T – X – F – W 100

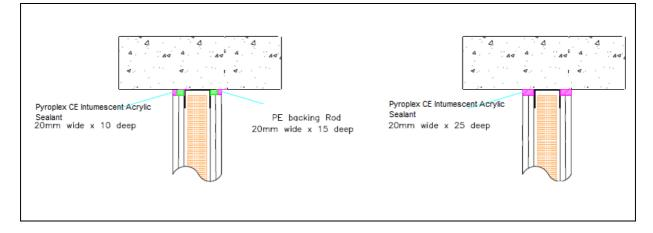
#### A.3 Flexible wall constructions up to 3m high, with wall thickness of minimum 100 mm



#### A.3.1 Linear joint or gap seal, vertically oriented with sealant to both faces

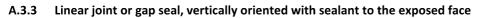
Substrate	Depth (mm)	Backing	Classification
Gypsum board / Gypsum board	10 min.	80 mm Rockwool RW4 Stone wool	EI 120 – V – X – F – W 25

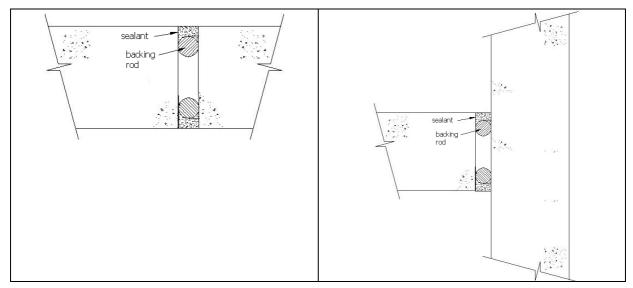
## A.3.2 Linear joint or gap seal, horizontal linear joint seals, between the head of flexible walls minimum 100 mm thick and rigid floors



Substrate	Depth (mm)	Backing	Classification
plasterboard /	25 min.	50 mm steel head track	
, Concrete	10 min.	15 mm PE backer plus 50 mm steel head track	EI 120 – T – X – F – W 20

Rigid wall constructions according to 1.2.1 with wall thickness of minimum 100 mm

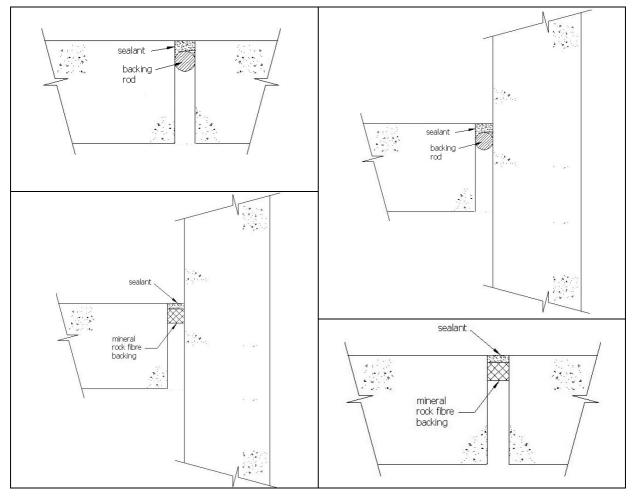




#### A.3.3.1

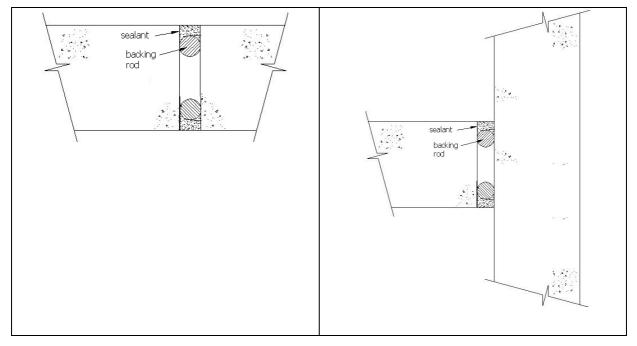
Pyroplex C	Pyroplex CE Intumescent Acrylic Sealant Linear Joint Seals in Rigid Walls 100 mm thick (min.) – Sealant flush to both faces of the wall			
Substrate	Depth (mm)	Backing	Classification	
Masonry/	15 min.	Polyethylene rod	E 240 – V – X – F – W 00 to 30	
concrete	19 1111.	roryethylenerou	EI 120 – V – X – F – W 00 to 30	

- A.4 Rigid floor constructions according to 1.2.1 with wall thickness of minimum 150 mm
- A.4.1 Linear joint or gap seal, between floor slabs or between floor slab and wall with sealant to the top face of the floor only



Pyroplex CE Intumescent Acrylic Sealant Linear Joint Seals in Rigid Floors 150 mm thick (min.) – Sealant to the top of the floor only						
Substrate	Depth (mm)	Backing	Classification			
	10 min.	Stone wool 90 kg/m <sup>3</sup> 25 mm deep min.	E 240 – H – X – F – W 00 to 30 El 180 – H – X – F – W 00 to 30			
Masonry/ concrete	15 min.	Polyethylene rod	E 90 – H – X – F – W 00 to 30 El 45 – H – X – F – W 00 to 30			
	10 min.	Polyethylene rod	E 240 – H – X – F – W 00 to 20 El 60 – H – X – F – W 00 to 20			
	10 min.	Polyethylene rod	E 240 – H – X – F – W 00 to 10 El 120 – H – X – F – W 00 to 10			

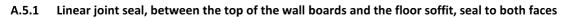
## A.4.2 Linear joint or gap seal, between floor slabs or between floor slab and wall with sealant to the top face of the floor only

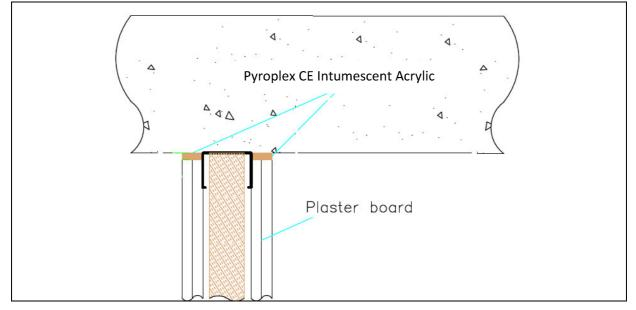


#### A.4.2.1

Pyroplex CE Intumescent Acrylic Sealant Linear Joint Seals in Rigid Floors 150 mm thick (min.) – Sealant flush to both faces of the floor					
Substrate	Depth (mm)	Backing	Classification		
Masonry/ concrete	10 min.	Polyethylene rod	E 240 – H – X – F – W 00 to 30 El 180 – H – X – F – W 00 to 30		
Masonry/ concrete to steel	10 min.	Polyethylene rod	E 240 – H – X – F – W 00 to 30 El 90 – H – X – F – W 00 to 30		

A.5 Flexible wall constructions according to 1.2.1 with wall thickness of minimum 110 mm







Pyroplex CE Intumescent Acrylic Sealant Linear Joint Seals at the head of Flexible Walls 110 mm thick (min.) – Sealant flush to both faces of the wall						
Substrate	Depth (mm)	Backing	Classification			
Masonry/ Concrete to gypsum board	30 min.	50 mm (min.) steel head track infilled with 50 mm stone wool	EI 120 – T – X – F – W 00 to 10			